

COVID-19 RESPONSE FOR PRODUCERS AND USERS OF LABOUR STATISTICS

15 FEBRUARY — 12 MARCH 2021 ② 3 WEEKS, 25 HRS

Aurelia Spătaru

Deputy General Director, National Bureau of Statistics

Republic of Moldova: IMPACT of COVID-19 PANDEMIC on the labour market







Background

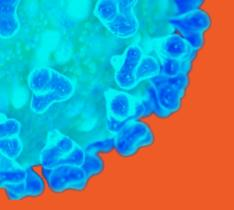


Must to do

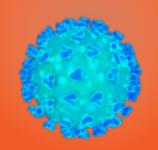
- Annual Statistical Work Program for 2020
- State of emergency (as of March 17, 2020) and of public health emergency (as of May 16 April 2021) in the country because of COVID-19 pandemic
- **Emerging needs** for new, rapid, diverse data and evidences

How to do

- Instant adaptation to new circumstances
- Teleworking & Smart working
- Seek for new partnerships
- Enhance monitoring tools
- Pro-action and innovation
- Methodological solutions to produce relevant statistics on the impact of Covid-19



Impact of the COVID-19 pandemic on the labour market





Data collection – 17th March 2020 onward




No changes in LFS questionnaire, but FOLLOW-UP QUESTION to respondents

ILO Recommendations

Monitoring labor markets amid lockdowns to contain the Covid-19 (technical note,

april 2020)

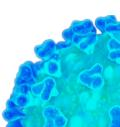




Follow-up question to the questions on "reasons for..." absence, for working more/less hours than usual, for not seeking work, for not being available, for recent job loss.

"Is this ...because of the COVID-19?"





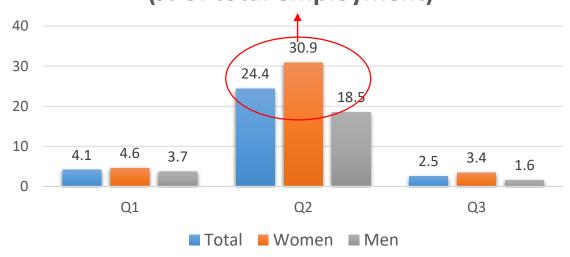


Main findings (1)

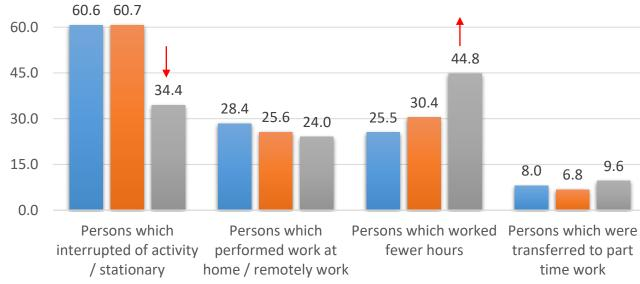


Overall impact

Employed persons affected by COVID-19 by sex, 2020 (% of total employment)



The share of situations caused among employed persons affected by covid-19, %



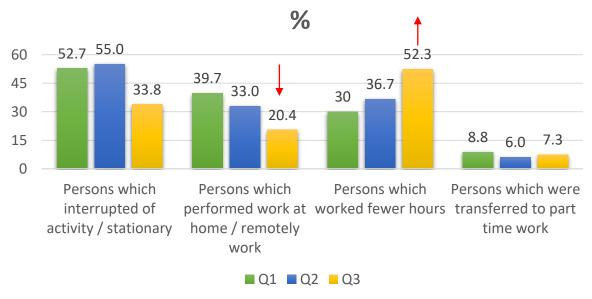


Main findings (2)

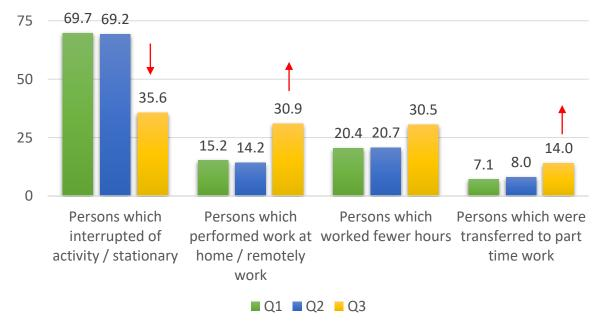


Overall impact by gender

The share of situations caused among employed women affected by covid-19,



The share of situations caused among employed men affected by covid-19, %





Main findings (3)



Women predominantly in all categories of situations caused by Covid-19, but especially among those who work remotely & which worked fewer hours (Q2, 2020)



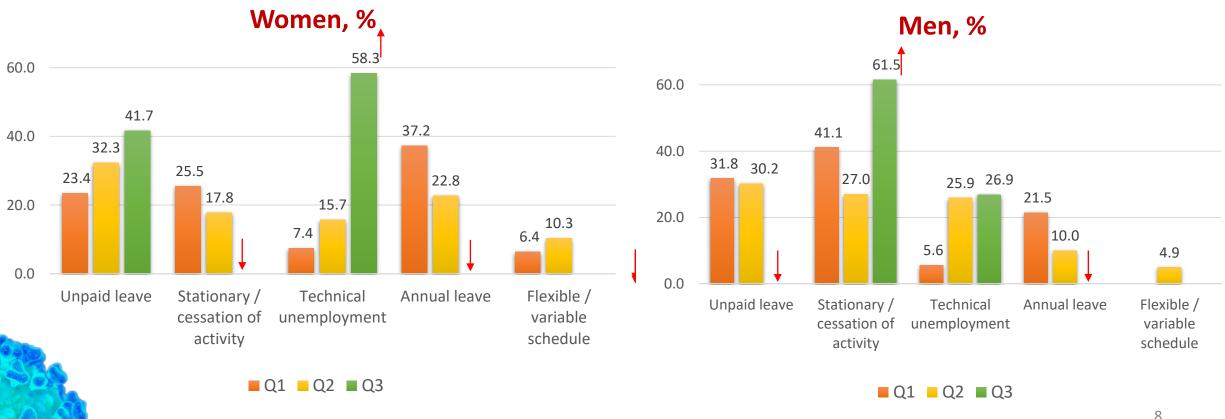


Main findings (4)



Main reasons of absence for both, women and men

Type of absences, as share in total absences from work due to COVID-19 by sex, 2020



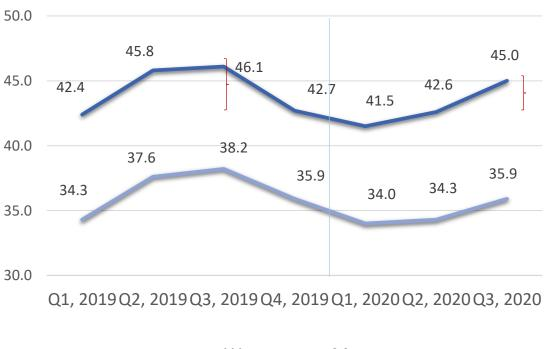


COVID-19: impact on the main labour market indicators (1)



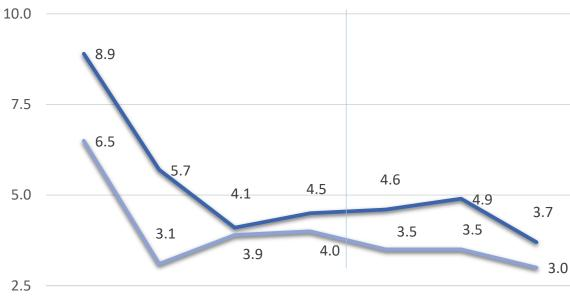
Employment and Unemployment rates

Employment rate, %





Unemployment rate, %



—Women —Men

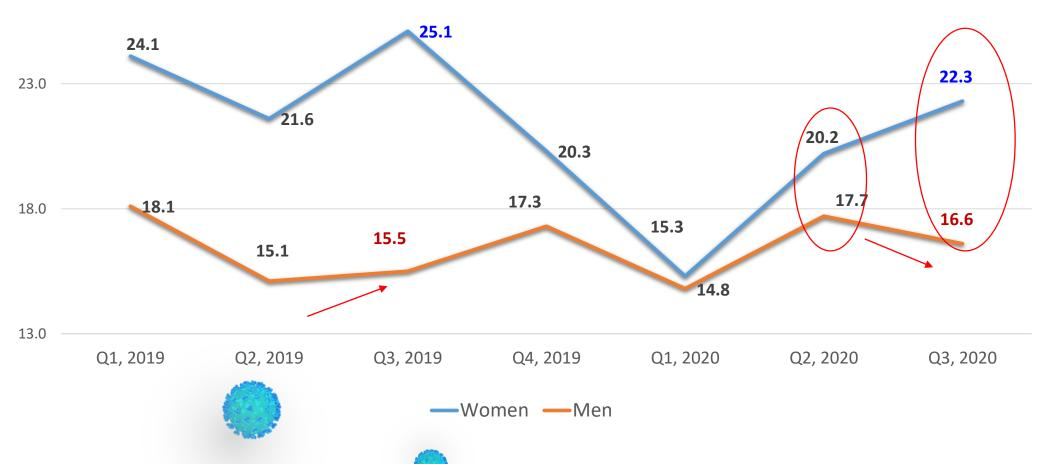
Q1, 2019 Q2, 2019 Q3, 2019 Q4, 2019 Q1, 2020 Q2, 2020 Q3, 2020



COVID-19: impact on the main labour market indicators (2)



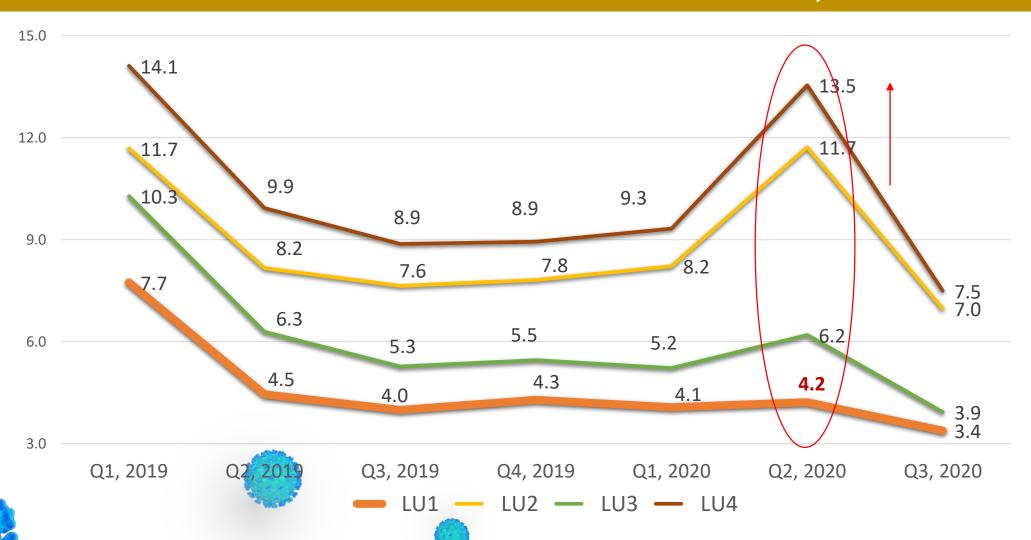
NEET rate (15-24 years) by sex, %



COVID-19: the impact on the main labour market indicators (3)



Labour Underutilization rates, %

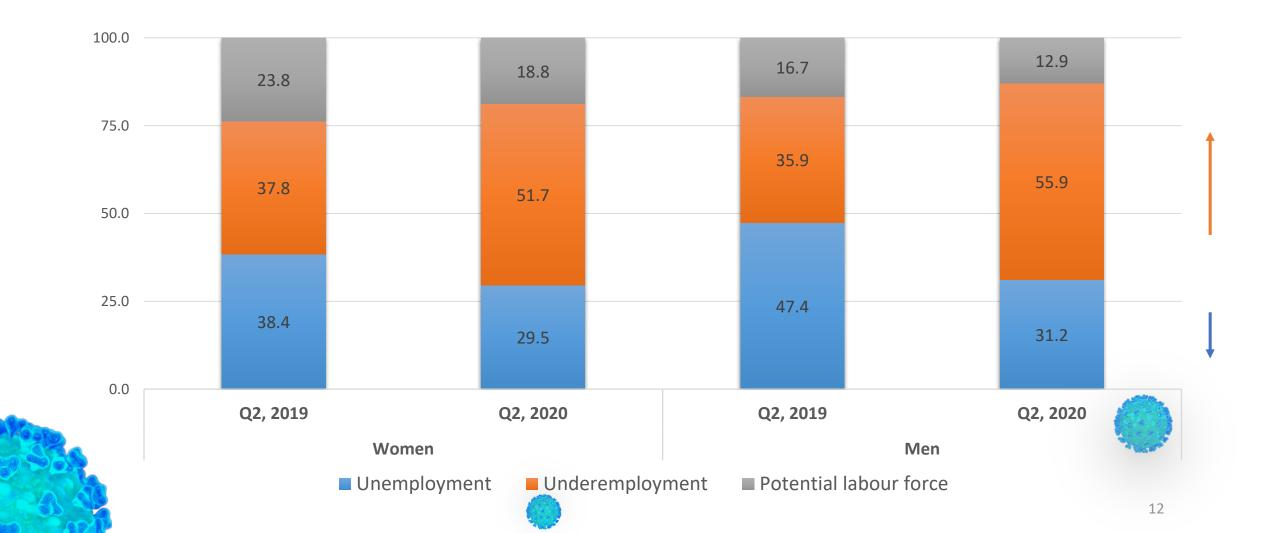




COVID-19: impact on the main labour market indicators (4)



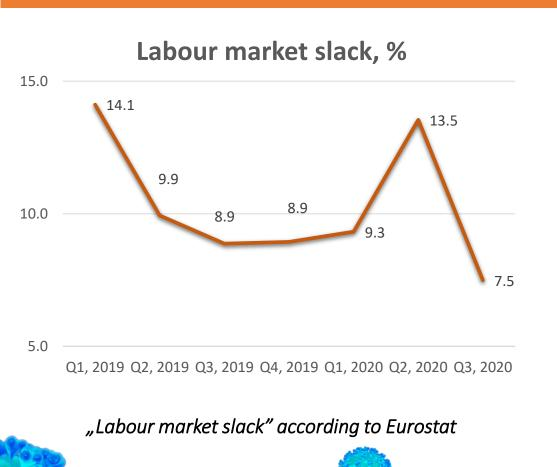
Labour Underutilization by components, %

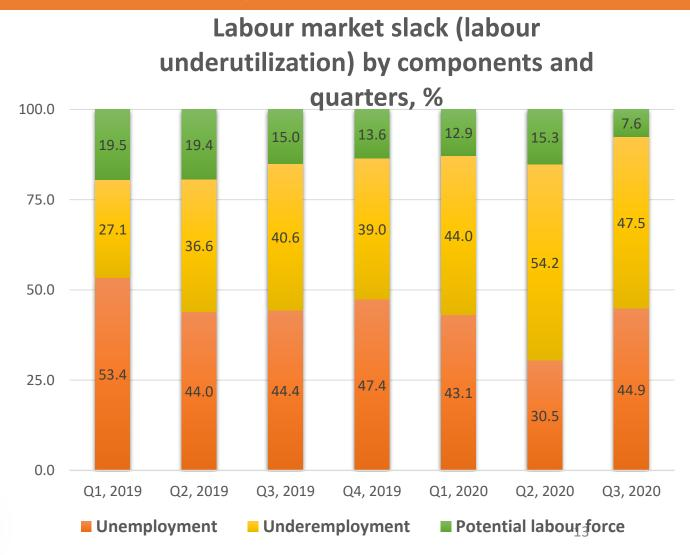


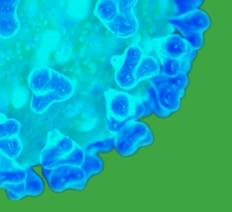
COVID-19: impact on the main labour market indicators (5)



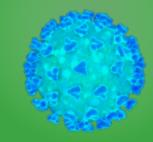
Labour market slack, %







Dissemination of results on Covid-19 impact









Dissemination during Covid-19



Impact of Covid-19


Covid-19 relevant press releases

LFS: 3 releases done in 2020, 4th expected in March 2021



http://statistica.gov.md

Infographics



http://statbank.statistica.md

Relevant statistical data from the <u>Databank</u>

Used as evidences in analytics of partners

Social and Economic
Impact Assessment of
COVID-19 in Republic
of Moldova







Conclusions

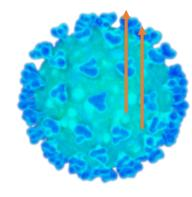


Challenges

- S Fast switch to the phone interview
- Risk to stop the data collection at all (visits to the households suspended for 2 months)
- Distance guidence and instructions of interviewers about fieldwork during pandemic
- S Protection equipment implying additional costs
- Substitution Use of new communication tools
- Increase in non-response rate for HH surveys

Next steps

- Continue data collection & dissemination to catch the evolution of Covid-19 impact
- Learn own lessons and reconsider future modus operandi for HH surveys
- Enhance monitoring tools and ensure quality
- Modernize technical & technological infrastructure







COVID-19 RESPONSE FOR PRODUCERS AND USERS OF LABOUR STATISTICS

15 FEBRUARY — 12 MARCH 2021 ② 3 WEEKS, 25 HRS

Thank you for attention!

Aurelia Spataru aurelia.spataru@statistica.gov.md http://statistica.gov.md





