

United Nations Economic Commission for Europe Statistical Division



Introduction to Models and Standards for Statistical Modernisation

Session 8 : The UNITAR StaTact planning tool

Building national capacities on International Standards for Official Statistics Chisinau 19-21 September, 2022



Contents 1.What is StaTact 2.The StaTact Workflow 3.Demo

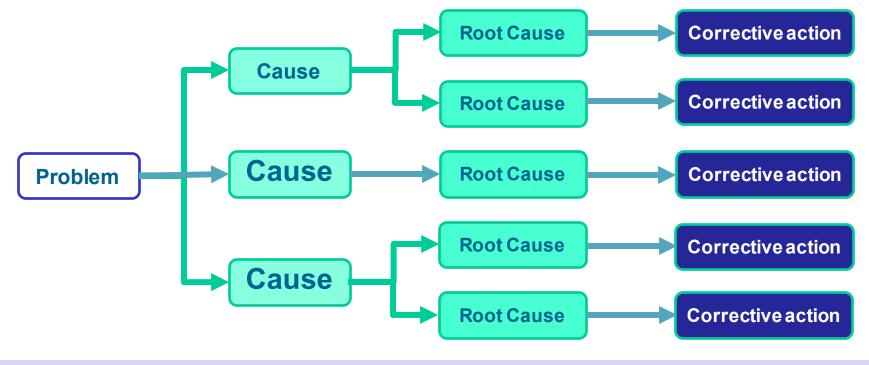
1. What is StaTact?



- 1. StaTact enables countries to address measurement gaps that impede monitoring national policies and to resolve problems tactically.
- 2. Developed in 2020 by UNITAR and UN Statistics Division.
- 3. Provides an analytical framework and a multistakeholder methodology.
- 4. Facilitates design of a short-term action plan.
- 5. Bring togethers data producers and users to help them achieve their goals.
- Used by Mexico, Philippines and Grenada, Andean Community, Paraguay, Pacific Island and Caricom (planned).



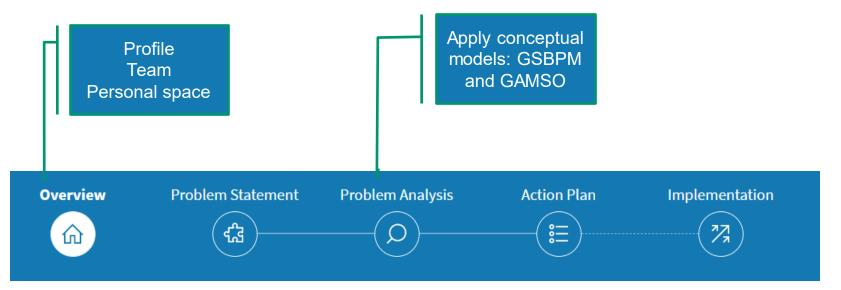
StaTact – Problem tree approach



Consultative process



The StaTact workflow

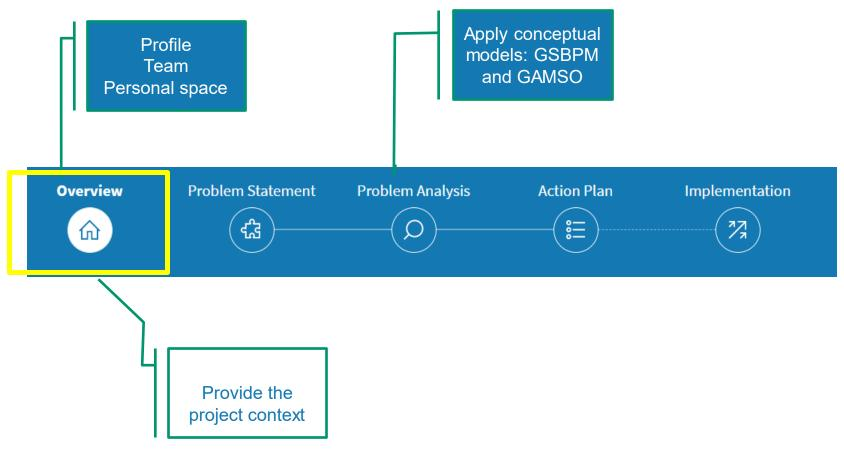




1. The Overview



Workflow – The Overview





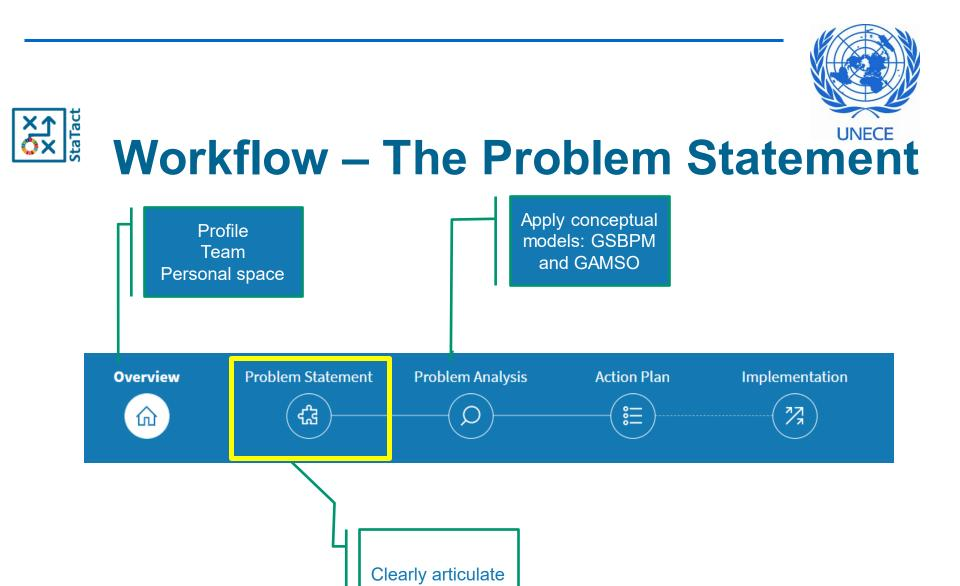
The Overview - features

Key Notes 0

• Key Doc	uments 🤨	
* P	roject Team 🕫	
Proje	Latest Discussions	Latest Changes
Meml	use amazon	Miguel Duarte 1 month ago Problem Analysi Removed the Platform indicator "11.3.1"
٩	Geoffrey Greenwell 3 months ago Fred Bombeck has some experience on using these scanning data and hsa developed some quality control routines. Might want to call him and see if he can partiipate	Miguel Duarte 1 month ago Added the SDG indicator "11.3.1"
		Elena Proden 1 month ago Problem Analysi Removed the National indicator ""



2. The Problem Statement



the problem

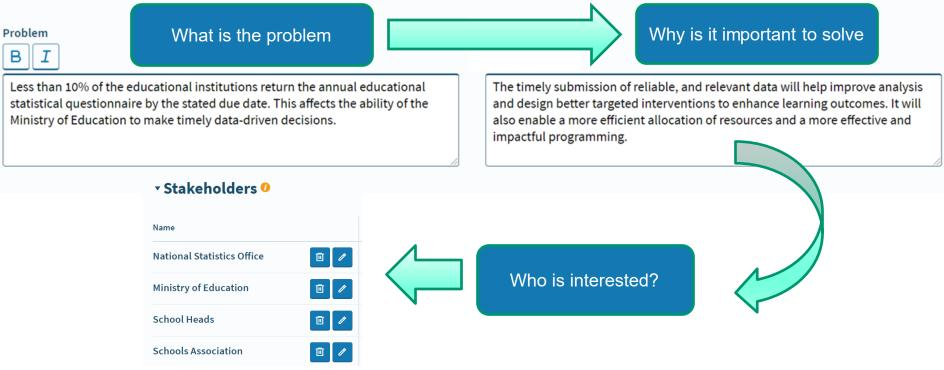


Problem Statement - features

Problem and Business Case 0

Problem Statement

ፈ

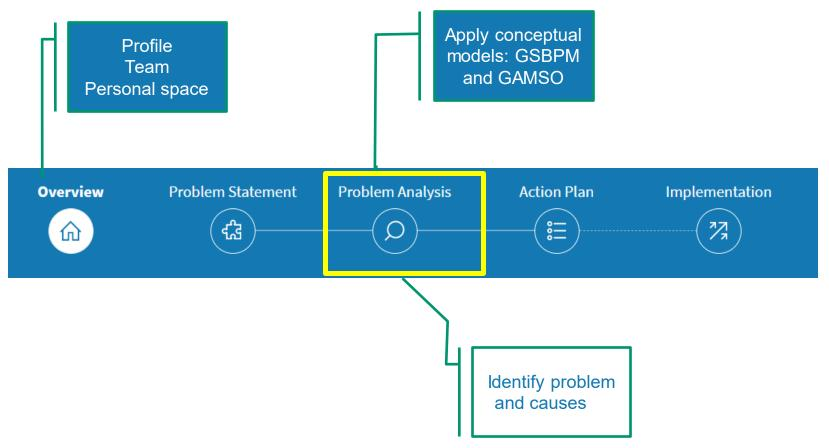




3. Problem Analysis



Workflow – Problem Analysis





Problem Analysis

Problem Analysis - Relevant Indicators

Relevant Indicators 0

What key indicators will benefit from the resolution of the problem.

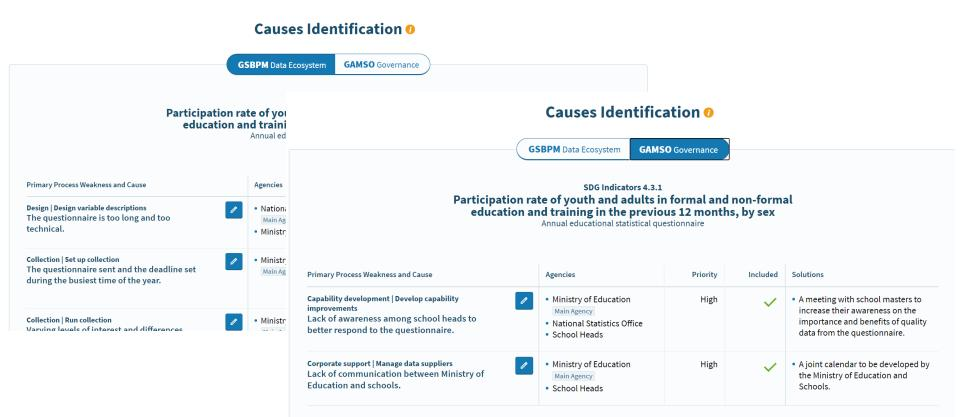






Problem Analysis

Problem Analysis - Using GSBPM and GAMSO

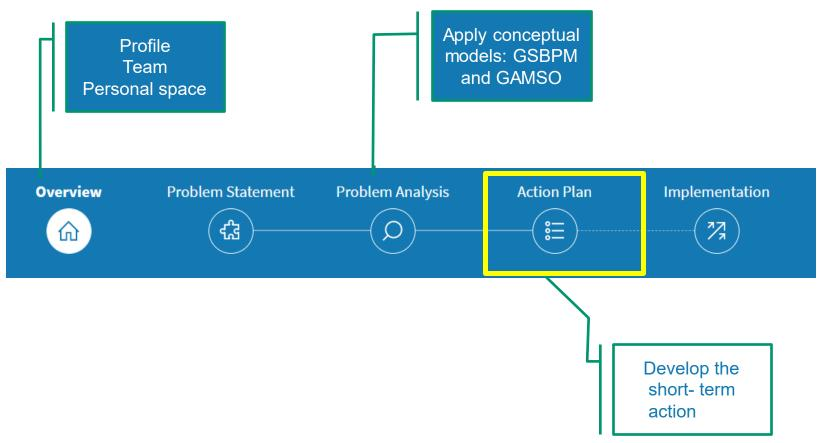




4. The Action Plan



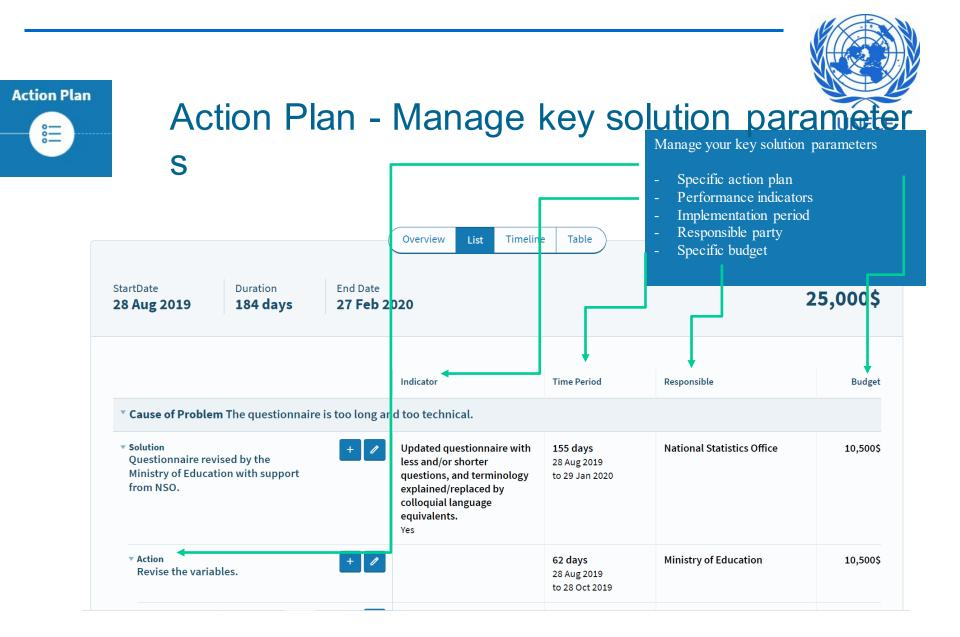
Workflow – The Action Plan





Action Plan - Overview of activities UNECE

 Indicator of Achievement 0 	Overview List	Timeline Table		
Name		Target		
Share of the educational institutions return the questionnaire by the stated due date in the com		95%		
• Working Group ⁽⁾				
Data for quality education				
Agency	Role		Focal Point	





Action Plan - Calendar of activities UNECE

			Overview List	Timeline	Table				
tartDate 8 Aug 2019	Duration 184 days	End Date 27 Feb 202	0					Total 25,0	Budget
		2019						2020	
Cause of Proble	em The questionnair	July	August	September	October	November	December	January	Febr
 Solution Questionnaire re Ministry of Education 	evised by the ation with				from	28 Aug 2019 to 2	9 Jan 2020		
 Solution Questionnaire re 	evised by the ation with 50.			from 28 Aug 201	from 9 to 28 Oct 2019	28 Aug 2019 to 2	9 Jan 2020		
 Solution Questionnaire re Ministry of Educ. support from NS Action 	evised by the ation with 50. ables.					28 Aug 2019 to 2	9 Jan 2020 Assign ta	asks	

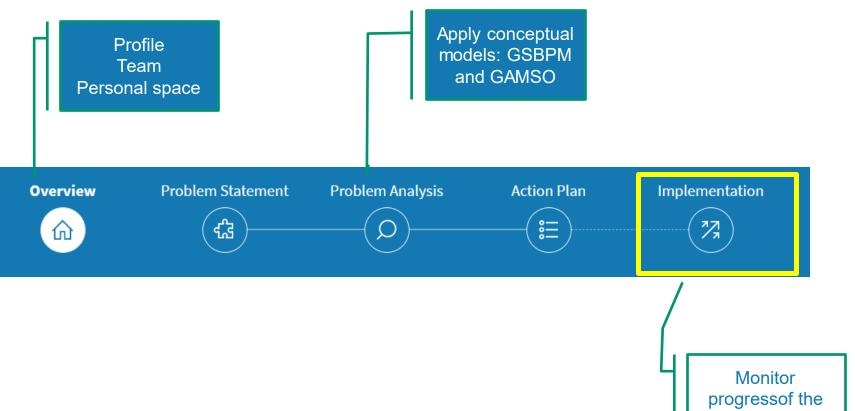


5. Implementation



project

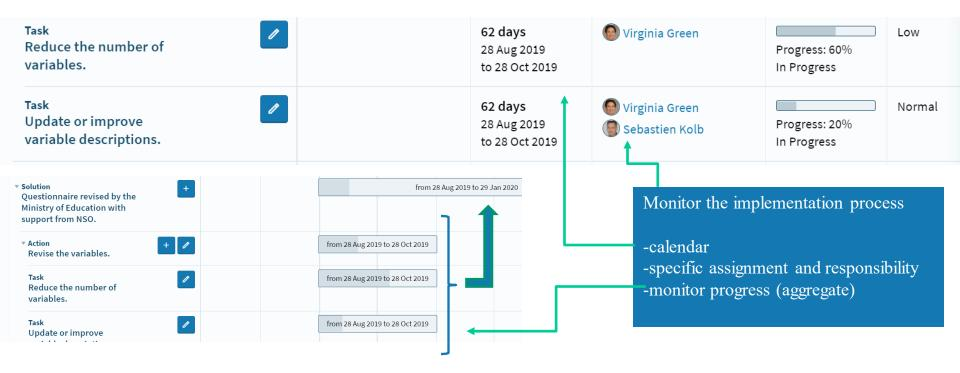
Workflow – Implementation



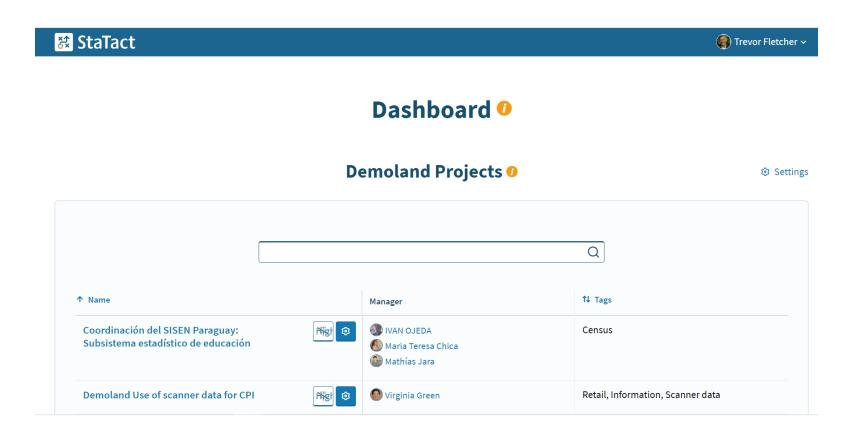


Implementation

Implementation - features



Demo







Thank you for your attention....

